TITAN 600







Item# F-600TLNA

The Titan 600 lift provides the highest lifting capability of any standard pool lift on the market with a 600 pound weight capacity. The unique, heavy duty design and anchoring system gives all patients and individuals the ability to enjoy the benefits of aquatic exercise, therapy, and play!



ITEM#

DESCRIPTION

F-600TLNA

The Titan 600 Lift, no anchor

ACCENT COLORS

Available in a variety of accent and powder coat colors




*Blue seat standard (not a powder coat option)

OPTIONS/ACCESSORIES:

F-612TLA Anchor, standard 3-1/4" ID x 8" deep F-720SSC Cover, standard lockable, blue F-720SSC-G Cover, standard lockable, gray F-720SSC-T Cover, standard lockable, tan F-422PLH-2 Headrest

F-105LAR Pull-out leg rest

F-045SCH Solar charging station

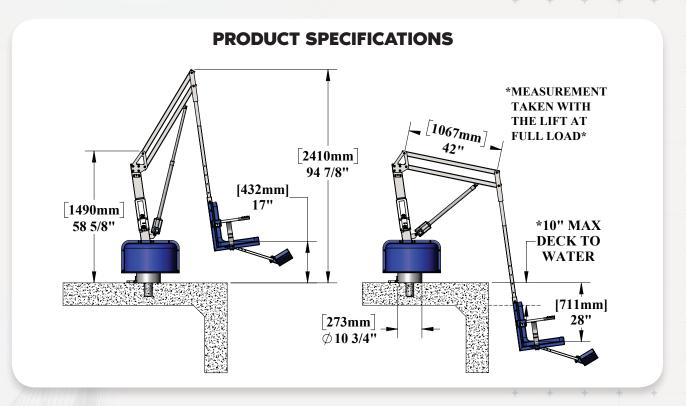


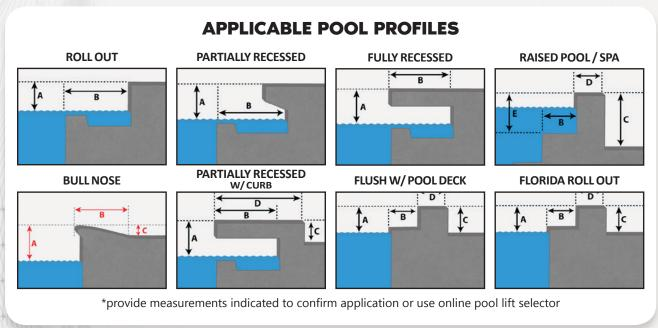
FEATURES:

- Independent third party verified to meet ADA standards by Wyle Labs
- 600 lb (272 kg) weight capacity
- · Clearances vary by wall height & width
- Setback range 21" 35" (54 89 cm)
- 360 degree powered rotation in either direction
- 22" wide (56 cm) seat
- Flip-up armrests
- Five year structural warranty
- · Five year pro-rated electronics warranty

PROUDLY SOLD BY:

THE TITAN LIFT





To confirm specific application go to www.aquacreek.com for our Pool Lift Selector Become a member of our new Dealer and Architect page. Access to CAD blocks, CSI specs and sales materials.

